

Genuine Metaris MH315 Series Gear Pumps

Bushing Style Gear Pumps & Motors



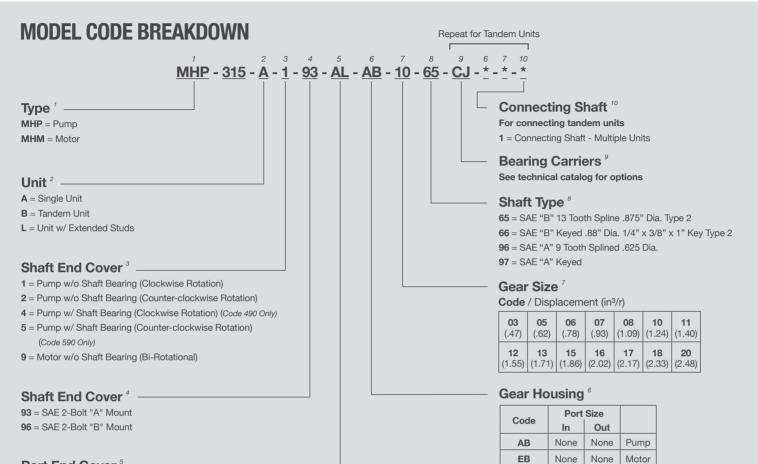
Performance When You Need it Most

Genuine Metaris MH315 series bushing pumps & motors are available in 7 different gear sizes with a variety of mounting flanges, shaft configurations and porting options. Multi-section units, piggyback designs & dowelled assemblies are all also available. With ductile iron housings, these pumps offer pressure ratings as high as 3500 psi for the most demanding of applications. The MH series are perfect alternatives to other gear pump products from Commercial®/Parker® and Muncie®.

- Suitable for a variety of applications
- Multiple displacements and options available
- Heavy Duty Sleeve Bushing Design
- Dowelled and Rugged Cast Iron Construction
- Pressure Balanced Wear Plates
- Pressures up to 3500 psi
- Multiple Bearing Carrier Options
- Variety of Mounting Flange and Shaft Options
- Speeds up to 3000 rpm
- Multiple Porting Options
- High Strength Steel Gear & Shaft Sets
- Alternatives for Commercial®/Parker® and Muncie® gear products



MH315 Series Gear Pump & Motor



Port End Cover⁵

Unported

		Port Size In Out	
BI		None	None

Side Ported - NPT Codes

cw	ccw	Port	Size	
CW	CCW	In	Out	
AJ	JA	1-1/4"	1"	
AK	KA	1-1/4"	3/4"	
AL	LA	1"	1"	
AM	MA	1"	3/4"	
AR	RA	3/4"	3/4"	
Orionta	tion is y	iowod fr	om tho	

shaft end

Motor - Side Ported - NPT

	Port Size	
	In	Out
DN	3/4"	3/4"
DM	1"	1"
DQ	1/2"	1/2"

ccw	Port		
CCW	In Out		
BF	1-1/4"	1"	
CF	1-1/4"	7/8"	
GF	1-1/4" 3/4"		
JF	1-1/4"	5/8"	

Side Ported - SAE O-ring

CW

FB FC

FG

FJ FL FV

FW FX FY FΖ BC BG

BJ BL

BN BV BW BX BY BZ PD PE

PM

PN

LF	1"	1"	
VF	1"	7/8"	F
WF	1"	3/4"	
XF	1"	5/8"	
YF	7/8"	7/8"	
ZF	7/8"	3/4"	
СВ	7/8"	5/8"	
GB	7/8"	1/2"	
JB	3/4"	3/4"	
LB	3/4"	5/8"	
NB	3/4"	1/2"	
VB	1-1/4"	None	
WB	1"	None	
XB	7/8"	None	
YB	3/4"	None	
ZB	None	1"	
DP	None	7/8"	

None 3/4"

5/8"

1/2"

Motor - Side Ported -SAE O-ring

	Port Size	
	In	Out
VN	1"	1"
VR	3/4"	3/4"
VQ	1/2"	1/2"

Rear Ported - SAE O-ring

cw	ccw	Port	Size	
Cvv	CCW	In	Out	
UC	CU	1-1/4"	1"	
UF	FU	1-1/4"	7/8"	
UN	NU	1-1/4"	3/4"	
UD	DU	1"	1"	
UP	PU	1"	7/8"	
UQ	QU	1"	3/4"	
UR	RU	1"	5/8"	
LN	NL	7/8"	7/8"	
LP	PL	7/8"	3/4"	
LQ	QL	7/8"	5/8"	
LR	RL	3/4"	3/4"	
LS	SL	3/4"	5/8"	
LT	TL	3/4"	1/2"	

Orientation is viewed from the shaft end

Motor - Rear Ported -SAE O-ring

ſ		Port Size	
		In	Out
[RN	1"	1"
	RQ	3/4"	3/4"
[RS	1/2"	1/2"

Motor - Rear Ported - NPT

	Port Size	
	In	Out
RX	1"	1"
RY	3/4"	3/4"
RZ	1/2"	1/2"

None Orientation is viewed from the shaft end

None

EP

MP

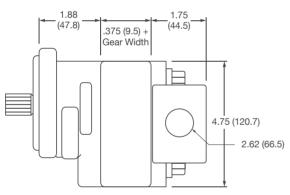
NP

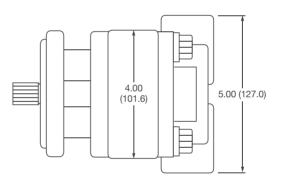
GEAR WIDTH		DISPLA	CEMENT	MAX PF	RESSURE	WEIGHT
UEAN	WIDTH	IN ³ /REV	(CM ³ /REV)	PSI	BAR	LBS (KGS)
.05	1/2"	.62	(10.2)	3500	(241)	16 (7)
.07	3/4"	.93	(15.2)	3500	(241)	17 (8)
1.00	1"	1.24	(20.3)	3500	(241)	18 (8)
1.25	1-1/4"	1.55	(25.4)	3500	(241)	19 (7)
1.50	1-1/2"	1.86	(30.5)	3300	(228)	20 (9)
1.75	1-3/4"	2.17	(35.6)	2900	(200)	21 (10)
2.00	2"	2.48	(40.6)	2500	(172)	22 (10)

SPECIFICATIONS

DIMENSIONS

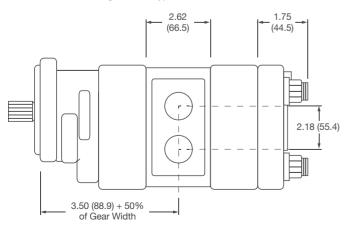
Single Unit * Shaft dimension will change with the type of shaft used.





Multiple Unit

* Shaft dimension will change with the type of shaft used.



E 5.00 (127.0) Ì

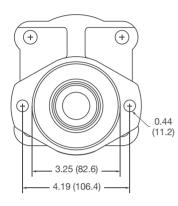
Dimensions are in inches (millimeters).

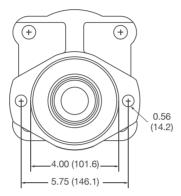
MH315 Series Gear Pump & Motor

SHAFT COVER DIMENSIONS

2-Bolt "A" Mount







Dimensions are in inches (millimeters).



f [t] in 🐜

Hydraulex Global Corporate 48175 Gratiot Ave Chesterfield, MI 48051 Toll Free: 800.422.4279 Tel: 586.949.4240

www.hydraulex.com



Hydraulex Global - Michigan Hydraulex Global - Mississippi Hydraulex Global - ON, Canada Hydraulex Global - Washington Hydraulex Global - Tennessee

Connect with us:

Tel: 586.949.4240 Tel: 601.469.1987 Tel: 416.638.6000 Tel: 253.604.0400 Tel: 901.794.2462 sales@ahx1.com sales@metarisusa.com sales@metaris.com sales@h-r-d.com sales@flinthydrostatics.com

All manufacturers names, symbols and descriptions in this document are used for reference purposes only, and it is not implied that any parts listed is the product of these manufacturers.