

# **Genuine Metaris MH75/76 Series Gear Pumps**

Bearing Style Gear Pumps & Motors



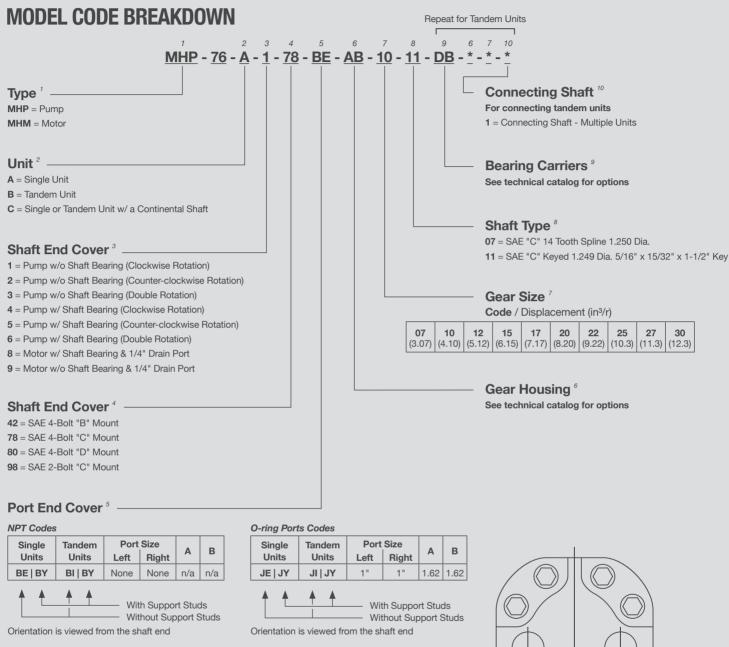
## Performance When You Need it Most

Genuine Metaris MH75/76 series bearing pumps & motors are available in 10 different gear sizes with a variety of mounting flanges, shaft configurations and porting options. Multi-section units, piggyback designs, dowelled assemblies & flow dividers are all also available. With ductile iron housings, these pumps offer pressure ratings as high as 3000 psi for the most demanding of applications. The MH series are perfect alternatives to other gear pump products from Commercial®/Parker® and Muncie®.

- Suitable for a variety of applications
- Multiple displacements and options available
- · Heavy Duty Roller Bearing Design
- Dowelled and Rugged Cast Iron Construction
- Pressure Balanced Wear Plates
- Pressures up to 3000 psi
- Multiple Bearing Carrier Options
- · Variety of Mounting Flange and Shaft Options
- Speeds up to 2400 rpm
- Multiple Porting Options
- · High Strength Steel Gear & Shaft Sets
- Alternatives for Commercial®/Parker® and Muncie® gear products



## MH75/76 Series Gear Pump & Motor

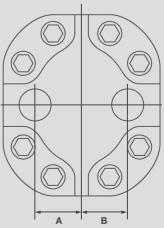


#### Metric Str. Thd. Ports

Single	Tandem	Port Size		Δ.	В
Units	Units	Left	Right	Α	В
TE TY	TI   TY	1"	1"	1.62	1.62



Orientation is viewed from the shaft end



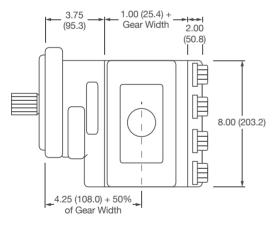
### **SPECIFICATIONS**

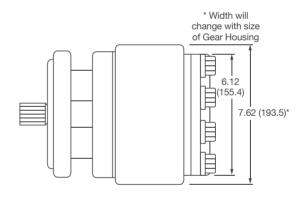
GEAR WIDTH		DISPLACEMENT		MAX PRESSURE		MAX PRESSURE (DOWELLED)		WEIGHT
		IN3/REV	(CM³/REV)	PSI	BAR	PSI	BAR	LBS (KGS)
.07	3/4"	3.07	(50.3)	2500	(172)	3000	(207)	70 (32)
1.00	1"	4.1	(67.2)	2500	(172)	3000	(207)	72 (33)
1.25	1-1/4"	5.12	(83.9)	2500	(172)	3000	(207)	74 (34)
1.50	1-1/2"	6.15	(100.7)	2500	(172)	3000	(207)	76 (34)
1.75	1-3/4"	7.17	(117.5)	2500	(172)	3000	(207)	79 (36)
2.00	2"	8.2	(134.3)	2500	(172)	2500	(172)	82 (37)
2.25	2-1/4"	9.22	(151)	2250	(155)	2500	(172)	85 (39)
2.50	2-1/2"	10.25	(167.8)	2250	(155)	2500	(172)	88 (40)
2.75	2-3/4"	11.28	(185)	2000	(145)	2000	(145)	90 (41)
3.00	3"	12.3	(201)	2000	(145)	2000	(145)	92 (42)

#### **DIMENSIONS**

#### Single Unit

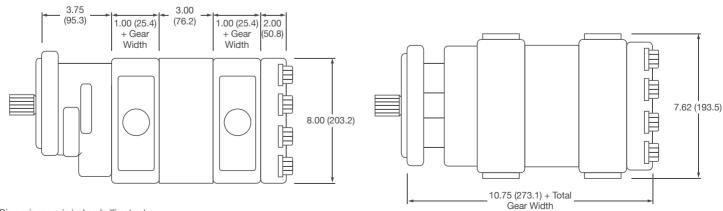
\* Shaft dimension will change with the type of shaft used.





#### **Multiple Unit**

\* Shaft dimension will change with the type of shaft used.

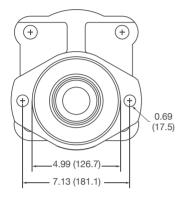


Dimensions are in inches (millimeters).

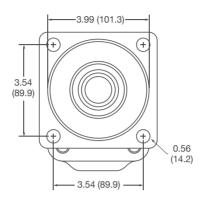
# MH75/76 Series Gear Pump & Motor

#### SHAFT COVER DIMENSIONS

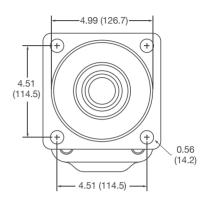
#### 2-Bolt "C" Mount



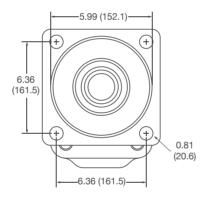
#### 4-Bolt "B" Mount



#### 4-Bolt "C" Mount



#### 4-Bolt "D" Mount



Dimensions are in inches (millimeters).









Hydraulex Corporate 48175 Gratiot Ave Chesterfield, MI 48051 Toll Free: 800.422.4279 Tel: 586.949.4240

www.hydraulex.com

**Hydraulex Detroit** Hydraulex Jackson **Hydraulex Seattle Hydraulex Memphis** 

Tel: 586.949.4240 Tel: 601.469.1987 Tel: 253.604.0400 Tel: 901.794.2462 sales@hydraulex.com sales@metarisusa.com hrdsales@hydraulex.com fhisales@hydraulex.com



Connect with us:







